QDLASER QLD106L-6430 series

1064 nm DFB Laser Butterfly Package

C00179-02 January 2016



1. **DESCRIPTION**

QLD106L-6430 is a 1064-nm distributed feedback (DFB) laser for use in seeder for fiber lasers and sensing applications. The laser is assembled into a 14-pin butterfly package with a monitor PD and a thermo-electric cooler.

2. FEATURES

- Single longitudinal mode operation at 1064 nm
- Fiber-pigtailed 14-pin butterfly package with a monitor PD and a TEC
- Without an optical isolator and with one polarizer
- Polarization maintaining fiber integration
- CW/Pulsed operation

3. APPLICATIONS

- Seeder for fiber lasers
- Sensing

4. ABSOLUTE MAXIMUM RATINGS

PARAMETER	SYMBOL	RATING	UNIT
Optical Output power (CW)	P _f	50	mW
LD Forward Current (CW)	$I_{\rm F}$	250	mA
Peak Output power (Pulse 10 ns / 1 MHz)	P_{f_pulse}	150	mW
LD Peak Current (Pulse 10 ns / 1 MHz)	I_{F_pulse}	600	mA
LD Reverse Voltage	V _{RLD}	2	V
TEC Drive Current	I _{TEC}	2	А
TEC Drive Voltage	V _{TEC}	4.3	V
Operation Temperature	T _c	0 to 60	°C
Storage Temperature	T_{stg}	-40 to 85	°C
Lead Soldering Temperature (5 s)	T _{sld}	230	°C

QDLASER

QLD106L-6430 series

C00179-02

5. OPTICAL AND ELECTRICAL CHARACTERISTICS

5. OPTICAL AND ELECTRIC	CAL CHARA		(TT)))			· C 1)
	1		$(T_{LD} = 25)$			e specified)
PARAMETER	SYMBOL	TEST CONDITION	MIN	TYP	MAX	UNIT
Peak Wavelength	λ_p	CW, $P_f = 30 \text{ mW}$	1059*	1064	1069*	nm
Temperature Coefficient of λ_p	$d\lambda_p/dT$	CW	-	0.08	-	nm/K
Current Coefficient of λ_p	$d\lambda_p/dI$	CW	-	0.008	-	nm/mA
Threshold Current	I _{th}	CW	-	15	25	mA
CW Fiber Output Power	$P_{\rm f}$	CW	30	-	-	mW
Pulsed Peak Output Power	P_{f_peak}	5 ns / 100 kHz	-	100	-	mW
Operation Current	I _{op}	CW, P _f =30 mW	-	110	160	mA
Operation Voltage	V_{op}	CW, P _f =30 mW	-	1.5	1.8	V
Pulsed Peak Operation Current	I _{op_peak}	$P_{f_peak} = 100 \text{ mW}$		320	-	mA
Pulse Width	t _{pw}	Pulsed	0.05**	-	100	ns
Duty Cycle	D.C.	Pulsed	-	-	2	%
		CW, P _f =30 mW	30	50	-	dB
Sidemode Suppression Ratio	SMSR	Pulsed 4 ns / 1 MHz / P _{f_peak} =50 mW	30	40	-	dB
Polarization Extinction Ratio	PER	CW, P _f =30 mW	15	20	-	dB
Monitor PD Current	Im	CW, P _f =30 mW	50	200	800	μΑ
Thermistor Resistance	Rth	$T_{LD} = 25^{\circ}C, B=3900 \text{ K}$	9.5	10	10.5	kΩ

*Peak wavelength torelance of +/- 1 nm is available as an option.

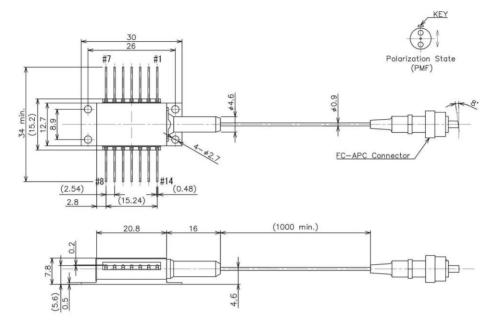
**Pulse width of 0.05 ns could be achieved under gain switched operation.

6. PRODUCT PART NUMBER

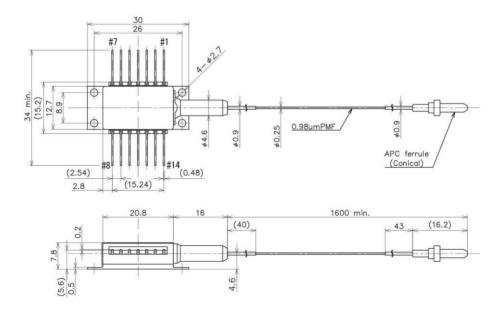
Part Number	Fiber Type	Fiber Diameter	Connector	
QLD106L-6430	Polarization maintaining	900um	FC/APC	
QLD106L-6430-11	fiber	250um	Ferrule	



7. OUTLINE DRAWING



(a) 900um fiber diameter and FC/APC connector type (QLD106L-6430)

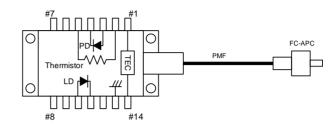


(b) 250um fiber diameter and ferrule type (QLD106L-6430-11)



8. PIN CONFIGURATION

No.	Description	No.	Description
1	TEC (+)	8	NC
2	Thermistor	9	NC
3	PD Anode	10	Laser Anode
4	PD Cathode	11	Laser Cathode
5	Thermistor	12	NC
6	NC	13	Case Ground
7	NC	14	TEC (-)



9. NOTICE

• Safety Information

This product is classified as Class 3B laser product, and complies with 21 CFR Part 1040.10. Please do not take a look at laser lighting in operations since laser devices may cause troubles to human eyes. Please do not eat, burn, break and make chemical process of the products since they contain GaAs material.

• Handling products

Semiconductor lasers are easily damaged by external stress such as excess temperature and ESD.

Please pay attention to handling products, and use within range of maximum ratings.

QD Laser takes no responsibility for any failure or unusual operation resulting from improper handling, or unusual physical or electrical stress.

• RoHS

This product conforms to RoHS compliance related EU Directive 2011/65/EU.



QD Laser, Inc.

Contact : info@qdlaser.com http://www.qdlaser.com

Copyright 2015-2016 All Rights Reserved by QD Laser, Inc.

Keihin Bldg. 1F 1-1 Minamiwatarida-cho, Kawasaki-ku, Kawasaki, Kanagawa Zip 210-0855 Japan

All company or product names mentioned herein are trademarks or registered trademarks of their respective owners. Information provided in this data sheet is accurate at time of publication and is subject to change without advance notice.